

Offender Reentry: Correctional Statistics, Reintegration into the Community, and Recidivism

Nathan James

Analyst in Crime Policy

January 12, 2015

Congressional Research Service 7-5700 www.crs.gov RL34287

Summary

The number of people incarcerated in the United States grew steadily for nearly 30 years. That number has been slowly decreasing since 2008, but as of 2012 there were still over 2 million people incarcerated in prisons and jails across the country. The Bureau of Justice Statistics (BJS) reports that since 1990 an average of 590,400 inmates have been released annually from state and federal prisons and almost 5 million ex-offenders are under some form of community-based supervision.

Nearly all prisoners will return to their communities as some point. Offender reentry can include all the activities and programming conducted to prepare prisoners to return safely to the community and to live as law-abiding citizens. Some ex-offenders, however, eventually end up back in prison. The BJS's most recent study on recidivism showed that within five years of release nearly three-quarters of ex-offenders released in 2005 came back into contact with the criminal justice system, and more than half returned to prison after either being convicted for a new crime or for violating the conditions of their release. Compared with the average American, ex-offenders are less educated, less likely to be gainfully employed, and more likely to have a history of mental illness or substance abuse—all of which have been shown to be risk factors for recidivism.

Three phases are associated with offender reentry programs: programs that take place during incarceration, which aim to prepare offenders for their eventual release; programs that take place during offenders' release period, which seek to connect ex-offenders with the various services they may require; and long-term programs that take place as ex-offenders permanently reintegrate into their communities, which attempt to provide offenders with support and supervision. There is a wide array of offender reentry program designs, and these programs can differ significantly in range, scope, and methodology. Researchers in the offender reentry field have suggested that the best programs begin during incarceration and extend throughout the release and reintegration process. Despite the relative lack of highly rigorous research on the effectiveness of some reentry programs, an emerging "what works" literature suggests that programs focusing on work training and placement, drug and mental health treatment, and housing assistance have proven to be effective.

The federal government's involvement in offender reentry programs typically occurs through grant funding, which is available through a wide array of federal programs at the Departments of Justice, Labor, Education, and Health and Human Services. However, only a handful of grant programs in the federal government are designed explicitly for offender reentry purposes. The Department of Justice has started an interagency Reentry Council to coordinate federal reentry efforts and advance effective reentry policies.

The Second Chance Act (P.L. 110-199) was enacted on April 9, 2008. The act expanded the existing offender reentry grant program at the Department of Justice and created a wide array of targeted grant-funded pilot programs.

Contents

Background	1
Correctional System Statistics	1
Population in Correctional Facilities	2
Offenders Under Community Supervision	
Probation	4
Parole	4
Recidivism	
Bureau of Justice Statistics 2005 Recidivism Study	
Limitations of Recidivism Statistics	
Offender Reentry: A Brief Literature Review	
Offender Reentry Defined	
Program Effectiveness: The "What Works" Literature	
Employment	
Substance Abuse Treatment	
Education	
Mental Health	
Housing	
Limitations of the "What Works" Literature	
Conclusions	
Federal Offender Reentry Programs	
Offender Reentry Programs at the Department of Justice (DOJ)	
Offender Reentry Programs at Other Federal Agencies	
The Department of Labor (DOL)	
The Department of Education (DOE)	
The Department of Housing and Urban Development (HUD)	
The Department of Health and Human Services (HHS)	
Coordination Between Federal Agencies	
Conclusion	

Figures

Figure 1. Number of Inmates Incarcerated in the United States, 2000-2013	3
Figure 2. Number of Offenders Under Community Supervision, 2000-2013	5
Figure 3. Proportion of Released Prisoners Arrested for the First Time at the End of the Year and Cumulative Percentage of Released Prisoners Rearrested	7
Figure 4. Proportion of Released Prisoners Rearrested, by Offense Type	8
Figure 5. Proportion of Released Prisoners Rearrested, by Criminal History	9
Figure 6. Measured Recidivism Based on Different Definitions of Recidivism	10

Tables

Table B-1. Authorized and Appropriated Funding for the DOJ Reentry Program, FY2001- FY2008	32
Table B-2. Authorized and Appropriated Funding for the Second Chance Act Grant	
Programs Administered by the Department of Justice, FY2009-FY2015	32

Appendixes

Appendix A. Section-by-Section Summary of the Second Chance Act	23
Appendix B. Appropriations for DOJ Reentry Grant Programs	32

Contacts

Author Contact Information

Background

Over 95% of the prison population today will be released at some point in the future.¹ Since 1990, an average of 590,400 inmates have been released annually from state and federal prisons.² The Department of Justice's (DOJ's) Bureau of Justice Statistics (BJS) has estimated that nearly threequarters of all released prisoners will be rearrested within five years of their release and about 6 in 10 will be reconvicted.³ Many studies have indicated that reentry initiatives that combine work training and placement with counseling and housing assistance can reduce recidivism rates.⁴ According to the BJS, the average per prisoner cost of incarceration in state prison in 2010 was approximately \$28,000 per year.⁵ States collectively spent nearly \$48.5 billion on their correctional systems in 2010, the most recent year for which data are available.⁶

Offender reentry includes all the activities and programming conducted to prepare ex-convicts to return safely to the community and to live as law-abiding citizens. Reentry programs are typically divided into three phases: programs that prepare offenders to reenter society while they are in prison, programs that connect ex-offenders with services immediately after they are released from prison, and programs that provide long-term support and supervision for ex-offenders as they settle into communities permanently. Offender reentry programs vary widely in range, scope, and methodology. The best-designed programs, according to the research in the field, are those that span all three phases.⁷

Correctional System Statistics

To understand the issue of offender reentry, one must first understand the ways in which exoffenders are released into the community. It is also worthwhile to analyze the population of individuals serving sentences in correctional facilities, because the number of offenders reentering the community is necessarily related to the number and type of offenders serving prison sentences. This section analyzes national data on the nation's correctional system.

¹ U.S. Department of Justice, Office of Justice Programs, Bureau of Justice Statistics, "Reentry Trends in the United States," http://www.bjs.gov/content/reentry.cfm; hereinafter "Reentry Trends."

² E. Ann Carson and Daniela Golinelli, *Prisoners in 2012: Trends in Admissions and Releases 1991-2012*, U.S. Department of Justice, Office of Justice Programs, Bureau of Justice Statistics, NCJ 243920, Washington, DC, December 2013, p. 3.

³ Matthew R. Durose, Alexia D. Cooper, and Howard N. Snyder, *Recidivism of Prisoners Released in 30 States in 2005: Patterns from 2005 to 2010*, NCJ 244205, April 2014, p. 1.

⁴ Wilkinson, Reginald A., Director of the Ohio Department of Rehabilitation and Correction, "Offender Reentry: A Storm Overdue," Paper Prepared for Third National Forum on Restorative Justice, March 2002, on file with the author. Hereinafter "A Storm Overdue."

⁵ Tracey Kyckelhahn, *State Corrections Expenditures, FY1982-2010*, U.S. Department of Justice, Office of Justice Programs, Bureau of Justice Statistics, NCJ239672, Washington, DC, December 2012, p. 4, http://www.bjs.gov/content/pub/pdf/scefy8210.pdf.

⁶ Ibid., p. 11.

⁷ U.S. Department of Justice, Office of Justice Programs, "Learn About Reentry," http://www.reentry.gov/learn.html.

Population in Correctional Facilities

The correctional system includes two main forms of detention: jails and prisons. Jails, also known as local lockups, are facilities generally used to temporarily detain individuals who have been arrested or charged with a crime but not usually convicted.⁸ The jail population is thus extremely fluid, with individuals usually staying for a matter of weeks, and includes individuals who may never be convicted of a crime. Prisons, on the other hand, typically house individuals who have been convicted of a crime and sentenced to a term of one year or longer. For this reason, the prison population is less fluid than the jail population.

The number of inmates incarcerated in correctional facilities steadily increased between 2000 and 2008 when it reached its peak of nearly 2.4 million inmates. However, in recent years the number of incarcerated individuals has declined. The number of inmates in prisons and local jails decreased by 15,400 (-0.7%) inmates in 2009; 21,900 (-1.0%) inmates in 2010; 30,400 (-1.3%) inmates in 2011; 11,300 (-0.5%) in 2012; and 9,000 (-0.4%) in 2013. The decrease in the correctional population in 2009 was the result of a declining jail population, but in 2010 and 2011, there was a decrease in the number of inmates held in both jails and prisons. The overall correctional population decreased again in 2012, but this was the result of a decline in the number of inmates held in jails increased. While there was a decrease in the number of inmates held in jails increased. While there was a decrease in the number of inmates held in jails increased. While there was a decrease in the number of people incarcerated again in 2013, the number of people incarcerated in prisons actually increased between 2012 and 2013. The increase in the number of people incarcerated in jails. **Figure 1** shows the number of inmates incarcerated in the United States from 2000 to 2013 (the most recent data available).

⁸ While this is generally the case, jails on occasion can also include individuals sentenced to prison terms lasting less than one year (misdemeanors) and convicted felons in jurisdictions where the prisons are overpopulated.

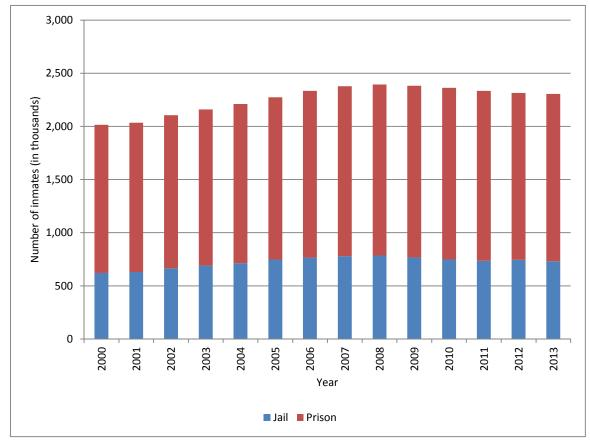


Figure 1. Number of Inmates Incarcerated in the United States, 2000-2013

Number of inmates in thousands

Source: The prison population counts were taken from U.S. Department of Justice, Office of Justice Programs, Bureau of Justice Statistics, *Prisoners in 2011* and *Prisoners in 2013*. The jail population counts were taken from U.S. Department of Justice, Office of Justice Programs, Bureau of Justice Statistics, *Jail Inmates and Midyear 2013*—Statistical Tables.

Given the fact that 95% of all inmates will eventually return to the community,⁹ the prison population has a direct impact on offender reentry. As the prison population grows, increasing numbers of ex-offenders are released from correctional facilities. Most of these ex-offenders are required to undergo some form of community supervision as part of their release. The following section explores the mechanisms and statistics surrounding the release of prisoners into the community.

Offenders Under Community Supervision

Ex-offenders can be released into the community through a variety of different mechanisms. Some offenders never serve prison sentences and instead serve their sentence on probation in their communities under supervision. Others serve most of their sentences in correctional facilities but are then released on parole to finish their sentences in their communities under

⁹ Reentry Trends.

supervision. Lastly, some offenders serve out their entire sentences in correctional facilities and are released unconditionally into the community.

Probation

Individuals who are found guilty of committing a crime that is deemed not serious enough for imprisonment can be sentenced to serve their sentences under community supervision (probation). Offenders on probation typically must adhere to certain conditions and check in regularly with their probation officers. Violation of these conditions or failure to appear before their probation officers can lead to further criminal sanctions, including incarceration. In some instances, offenders can be sentenced to a mixed term of prison and probation.

Parole

Individuals who have served most of their sentences in a correctional facility are sometimes eligible to complete their sentences in the community under conditional supervision. While some states have a parole system in place, Congress abolished parole at the federal level effective November 1, 1987. However, there is a small percentage of federal offenders who were sentenced prior to November 1, 1987, who are still eligible for parole. The conditions associated with parole can vary from case to case, but typically include drug testing and regular contact with a parole officer. Violations of these conditions can result in the parolee returning to prison to serve out the remaining portion of his or her sentence. There are two different kinds of parole: discretionary and mandatory.

Discretionary Parole

States that use parole boards to determine whether a prisoner should be released into the community have discretionary parole. Parole boards have the authority to conditionally release a prisoner into the community based on a statutory or an administrative determination that the prisoner is eligible.

Mandatory Parole

States that have statutory language determining when offenders should be released into the community have mandatory parole. Jurisdictions that use determinate sentencing¹⁰ often include provisions specifying when inmates should be conditionally released from prison after serving a specified portion of their original sentences.

Figure 2 shows the number of offenders who were supervised in the community, either through probation or through parole, during the period from 2000 to 2013 (the most recent data available). The data show that the majority of offenders on community supervision are on probation (84%, on average, between 2000 and 2013). Also, trends in the number of people on community supervision mirror those of incarceration. The total number of people on community supervision peaked in 2007 (compared to the number of people incarcerated, which peaked in 2008) and it

¹⁰ A determinate sentence is a fixed sentence, while an indeterminate sentence is typically expressed as a range (i.e., 5 to 10 years).

has been declining since. The decline in the total number of people on community supervision has largely been driven by a decline in the number of people on probation. The number of people on parole has actually increased since 2007, which might reflect the fact that a number of inmates who were sentenced to terms of incarceration in the 1990s and early 2000s are now being released on parole.

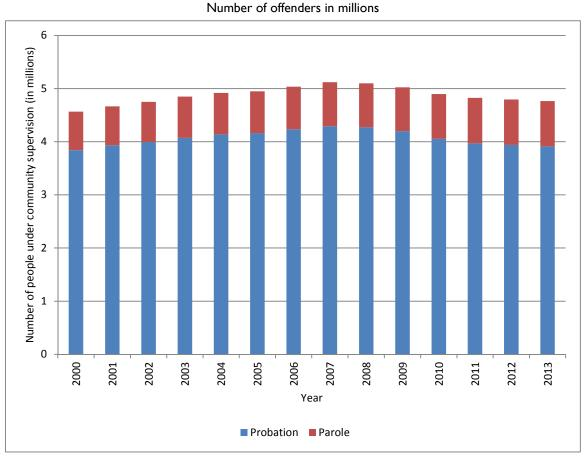


Figure 2. Number of Offenders Under Community Supervision, 2000-2013

Source: The number of probationers and parolees were taken from U.S. Department of Justice, Office of Justice Programs, Bureau of Justice Statistics, *Probation and Parole in the United States*, 2013.

The relationship between the prison and parole populations is an important one for a number of reasons. Offenders serving their sentences in prison have generally committed more serious crimes than offenders who serve their sentences in jail or on probation; as previously noted, the prison population typically includes individuals sentenced to more than a year of incarceration. Parolees, meanwhile, often return to the community after a prolonged period of incarceration and usually face a period of adjustment.

Recidivism

Recidivism is often defined as the rearrest, reconviction, or reincarceration of an ex-offender within a given time frame. As a result of this broad definition of recidivism, most studies include technical violations of an offender's parole or probation (such as failing a drug test or not

showing up for a meeting, for example) within their general recidivism statistics. Rearrest statistics also include individuals who are found not guilty of the charges. For these reasons, some studies have focused on reincarceration with a new prison sentence as a more accurate recidivism statistic, arguing that technical violations are really an extension of an offender's original prison term and not a newly committed crime. Essentially, there are two competing philosophies about what recidivism should mean.¹¹ On the one hand are those who argue that any new contact with the criminal justice system, no matter how minor, should be considered recidivism on the part of an ex-offender. On the other hand are those who argue that recidivism should be more narrowly defined as the commission of a new crime, resulting in a new sentence, by an ex-offender. What one includes in the definition of recidivism has a substantial impact on the rate of recidivism reported.

Regardless of what definition is used, recidivism is a difficult subject to study. Tracking recidivism involves following the cases of individuals for a number of years and relying on state or national-level data sets that contain inherent inaccuracies. For example, if an offender is released in California but commits a new crime in Maine, the researchers must be able to match those two records together to make a definitive statement about recidivism. This match is typically done by consulting the FBI's master database of convictions; however, as we will see later, this database contains omissions that may affect the results of recidivism studies. A number of studies have been conducted on this issue, and most states have calculated their own recidivism rates. However, for the sake of providing the most comprehensive overview of recidivism, this section focuses on the most recently conducted national-level study.

Bureau of Justice Statistics 2005 Recidivism Study

The Bureau of Justice Statistics (BJS) study on the recidivism of a cohort of inmates released in 1994 was, at the time, one of the most comprehensive national-level recidivism studies ever conducted.¹² The BJS recently published a new report that examined the recidivism rates for 404,638 prisoners released in 30 states for five years after their release from prison in 2005.¹³ The prisoners included in the study represent approximately three-quarters of the inmates released in 2005. The 2005 BJS recidivism study used a larger sample and a longer follow-up period than the 1994 study.¹⁴

Data show that by the end of the five-year follow-up period, approximately three-quarters (76.6%) of prisoners released in 2005 were rearrested. Furthermore, the BJS found that most released prisoners were rearrested within one year of being released. By the end of the first year following release, 43.4% of inmates were rearrested. The longer released prisoners went without

¹¹ For an expanded discussion of the varying definitions of recidivism, refer to Allen Beck, *Recidivism: A Fruit Salad Concept in the Criminal Justice World*, Justice Concepts, available at http://www.justiceconcepts.com/recidivism.pdf.

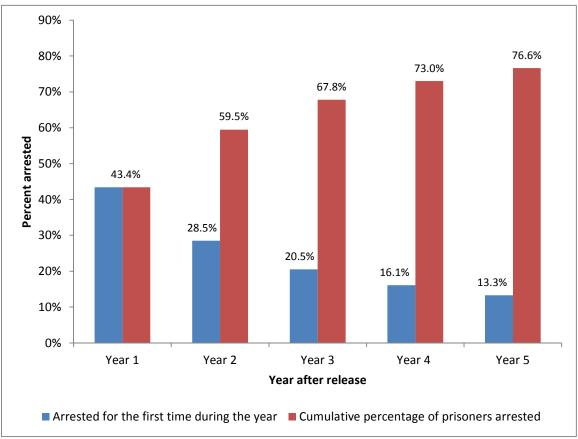
¹² The 1994 BJS study examined the rearrest, reconviction, and reincarceration of prisoners from 15 states three years after their release in 1994. The study tracked 272,111 prisoners, or almost two-thirds of all the prisoners released from state prisons in 1994. Patrick A. Langan and David J. Levin, *Recidivism of Prisoners Released in 1994*, NCJ193427, June 2002.

¹³ Matthew R. Durose, Alexia D. Cooper, and Howard N. Snyder, *Recidivism of Prisoners Released in 30 States in 2005: Patterns from 2005 to 2010*, NCJ 244205, April 2014.

¹⁴ The BJS cautions that because of factors like the different attributes of the prisoners included in the 1994 and 2005 study, better data on inmates released in 2005 who died during the follow-up period, and improvements in the completeness of criminal history records, the results of the 2005 study are not directly comparable to the results of the 1994 study. Ibid., pp. 2-5.

being rearrested, the less likely they were to be rearrested. As shown in **Figure 3**, compared to the arrest rate of 43.4% in the first year, 28.5% released prisoners who were not arrested in the first year were arrested for the first time in the second year after release. The proportion of released prisoners who were arrested for the first time over the course of the last three years of the follow-up period continued to decrease.

Figure 3. Proportion of Released Prisoners Arrested for the First Time at the End of the Year and Cumulative Percentage of Released Prisoners Rearrested



Source: U.S. Department of Justice, Office of Justice Programs, Bureau of Justice Statistics, *Recidivism of Prisoners Released in 30 States in 2005: Patterns from 2005 to 2010.*

Notes: The denominators for the proportion of released prisoners arrested for the first time during the year were 404,638 for year one; 229,035 for year two; 163,679 for year three; 130,128 for year four; and 109,186 for year five. The numerators include released prisoners who were arrested during the year who had not been arrested since release.

Data show that a greater proportion of released property offenders were rearrested than violent, drug, and public order offenders (see **Figure 4**). By the end of the five year follow-up period, 82.1% of released property offenders were rearrested, compared to 76.9% of drug offenders, 73.6% of public order offenders, and 71.3% of violent offenders. Data show that the general pattern of recidivism shown in **Figure 3** continued regardless of the offenses for which released prisoners were incarcerated. Most released offenders, regardless of their offense, were likely to be rearrested within one year of being released and the increase in the proportion of rearrested prisoners started to slow the longer prisoners had been out of prison.

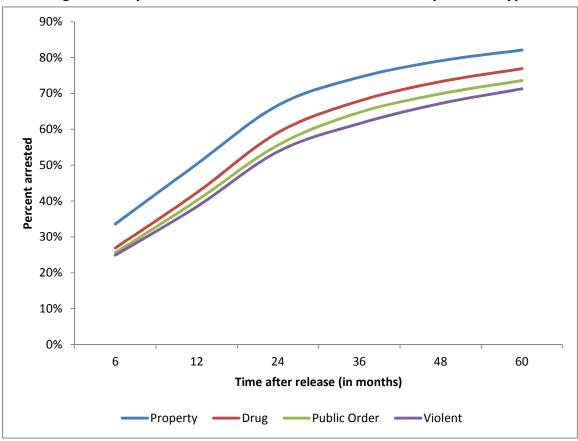


Figure 4. Proportion of Released Prisoners Rearrested, by Offense Type

Source: U.S. Department of Justice, Office of Justice Programs, Bureau of Justice Statistics, Recidivism of Prisoners Released in 30 States in 2005: Patterns from 2005 to 2010.

The BJS also found that prisoners with longer criminal histories were more likely to be rearrested within five years of being released. Data show that 86.5% of released prisoners with 10 or more prior arrests were rearrested within five years (see **Figure 5**). In comparison, 60.8% of released prisoners with four or fewer prior arrests and 75.9% of released prisoners with five to nine prior arrests were rearrested within five years.

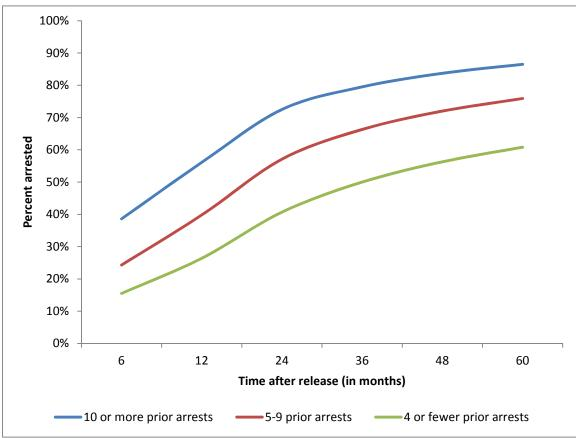


Figure 5. Proportion of Released Prisoners Rearrested, by Criminal History

Source: U.S. Department of Justice, Office of Justice Programs, Bureau of Justice Statistics, *Recidivism of Prisoners* Released in 30 States in 2005: Patterns from 2005 to 2010.

As previously discussed, the definition of "recidivism" can affect measured recidivism. The data from the BJS study bear this out. Arrest is the broadest definition of recidivism, and when this definition is used it produces the highest measured recidivism (see **Figure 6**). More restrictive definitions of recidivism result in lower measured recidivism. For example, 76.6% of prisoners released in 2005 were rearrested within five years, but 60.0% were adjudicated,¹⁵ 55.4% were convicted for a new crime, 55.1% were returned to prison,¹⁶ 44.9% were incarcerated,¹⁷ and 28.2% were imprisoned.¹⁸

¹⁵ "Adjudicated" refers to arrests that resulted in a subsequent court adjudication or disposition (e.g., convictions, dismissals, acquittals, or deferred adjudications).

¹⁶ "Returned to prison" refers to arrests that resulted in a conviction with a disposition of a prison sentence or when prisoners were returned to prison without a new conviction due to technical violations of the terms of their release (e.g., failing a drug test or missing an appointment with a parole officer).

¹⁷ "Incarcerated" refers to arrests that resulted in a prison or jail sentence.

¹⁸ "Imprisoned" refers to arrests that resulted in a prison sentence.

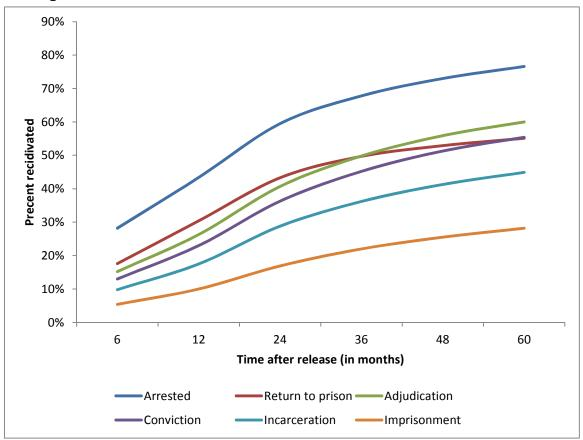


Figure 6. Measured Recidivism Based on Different Definitions of Recidivism

Source: U.S. Department of Justice, Office of Justice Programs, Bureau of Justice Statistics, *Recidivism of Prisoners* Released in 30 States in 2005: Patterns from 2005 to 2010.

Notes: "Adjudication" refers to arrests that resulted in a subsequent court adjudication or disposition (e.g., convictions, dismissals, acquittals, or deferred adjudications). "Conviction" refers to arrests that resulted in a subsequent court conviction. "Incarceration" refers to arrests that resulted in a prison or jail sentence. "Imprisonment" refers to arrests that resulted in a prison sentence. "Return to prison" refers to arrests that resulted in a conviction with a disposition of a prison sentence or when prisoners were returned to prison without a new conviction due to technical violations of the terms of their release.

Limitations of Recidivism Statistics

The data used in the BJS come from official records maintained by the states' and the Federal Bureau of Investigation's (FBI's) official criminal history repositories. These repositories understate the actual recidivism levels to some unknown extent because they rely on local police agencies and courts to supply them with notifying documents. These documents are not always filed by local police departments or courts, however. In addition, if the offender provided a different name or a fraudulent identity document to police, and this misinformation was not discovered, they would likely not be captured by the data. Lastly, even if the criminal is correctly identified and the document is sent to the repository, the repository may not be able to match the person identified in the document with their records. This could occur, for example, if the document that has been submitted is filled out incorrectly or is illegible.

Moreover, as previously noted, there is some debate about what kind of outcome measure should be included when measuring recidivism. Should recidivism statistics include any contact with the criminal justice system by an ex-offender? Or should recidivism statistics be limited to the commission of crimes by ex-offenders that result in new convictions or new sentences? The BJS study showed wide differentials between general recidivism, which includes any contact with the criminal justice system, and re-conviction rates for new crimes. The length of the follow-up period will also play a role in the recidivism statistics that are generated. The BJS study shows that recidivism, no matter how recidivism is measured, continues to climb, albeit at a decreasing rate, as the length of the follow-up period increases.

For all of these reasons, caution should be taken when attempting to draw conclusions about the efficacy of policy measures based solely on recidivism statistics. When using recidivism statistics to evaluate a program, it is important to understand exactly what is included in the definition of recidivism. For example, consider the following hypothetical scenario: a program is evaluated and shows significant decreases in the number of ex-offenders that are convicted of new crimes and sentenced to new prison terms; however, the number of ex-offenders arrested for violating their parole actually increased. Was this program successful or not? Did it make society safer or not? This may well be an unlikely scenario, but it calls attention to the fact that recidivism may mean different things to different people. While recidivism statistics remain the best information available concerning whether ex-offenders come into contact with the criminal justice system after being released from prison and what the nature of that contact is, they are but one factor to be considered when evaluating the efficacy of a program, because of the concerns outlined above.

Offender Reentry: A Brief Literature Review

The vast majority of prisoners currently being detained in secure facilities will, someday, be released into the community, and more offenders are transitioning into the community today than ever before. Offender reentry is a complex issue that touches on a wide range of social and governmental networks and programs. Offender reentry policies can vary significantly from state to state, and from community to community within particular states. The policies affecting prisoners and the kinds of programs available to them both in and out of prison depend on a variety of factors, including the availability of funding for social programs within states and communities and the number of private nonprofit and religious organizations operating in a given community. The federal government plays a supporting role through the numerous grant funding opportunities (discussed below). Complicating factors affecting how offender reentry works in a given community can include

- the varying types of sentences handed down,
- the different kinds of release mechanisms available to judges,
- the types of programs provided in prisons by correctional systems,
- the intensity of supervision provided or required by the parole or releasing agency,
- the family and community support available to the offender,
- the kinds of social services available in the offender's community, and

• the status of the local economy and the offender's ability to obtain employment.¹⁹

Offender Reentry Defined

Before any discussion of offender reentry programs, however, it is useful to comment on what constitutes offender reentry. Some observers note that offender reentry is the natural byproduct of incarceration, because all prisoners who are not sentenced to life in prison and who do not die in prison will reenter the community at some point. According to this school of thought, reentry is not a program or some kind of legal status but rather a process that almost all offenders will undergo.²⁰ A variant on this approach to reentry is the concept that offender reentry, "simply defined, includes all activities and programming conducted to prepare ex-convicts to return safely to the community and to live as law abiding citizens."²¹ The basic idea here is that every activity and process that a prisoner undergoes while in the judicial and correctional systems will have some nexus with their reentry into the community.

Although this broad definition of reentry certainly encompasses all the activities that may impinge on or affect a prisoner's reentry into society, it may be a cumbersome one for the purposes of crafting and evaluating government policies. For example, it is difficult, if not impossible, to measure the outcome of a reentry program if one includes in the definition of reentry every activity that a prisoner undergoes during his time in the criminal justice system. This has led many in the field to focus on a more narrow and thus more manageable definition of reentry. This more narrow definition is often stated in two parts: correctional programs that focus on the transition to the community (such as prerelease, work release, halfway houses, or other programs specifically aiming at reentry) and programs that have initiated some form of treatment (such as substance abuse, life skills, education, or mental health) in prison that is linked to community programs that will continue the treatment once the prisoner has been released.²² Narrowing the definition of reentry thusly allows policy makers to focus on programs that expressly aim to manage the transition from detention to the community.

Program Effectiveness: The "What Works" Literature

Compared with other social science fields, there has been a relative lack of rigorously designed studies on the issue of offender reentry. Nevertheless, in recent years, there has been increasing attention on this issue and a number of new studies have been published. This has allowed academics to undertake some of the first broad meta-analyses²³ of offender reentry studies. Some of these studies have hewn closely to the "what works" paradigm created by University of Maryland researchers for a National Institute of Justice report to Congress.²⁴ This concept was

¹⁹ Richard P. Seiter and Karen R. Kadela, "Prisoner Reentry: What Works, What Does Not, and What Is Promising," *Crime & Delinquency*, vol. 49, no. 3, 2003, pp. 360-388; hereinafter "Prisoner Reentry: What Works."

²⁰ Questioning the Evidence, 4-5.

²¹ Questioning the Evidence, p. 5.

²² Prisoner Reentry: What Works, p. 370.

²³ Meta-analyses are a type of systematic review of studies that allow researchers to draw conclusions across a wide range of studies by using statistical methods to derive quantitative results from the analysis of multiple sources of quantitative evidence.

²⁴ Lawrence W. Sherman, Denise Gottfredson, Doris MacKenzie, John Eck, Peter Reuter, and Shawn Bushway, *Preventing Crime: What Works, What Doesn't, What's Promising*, National Institute of Justice, 1997.

adapted to the field of offender reentry in a 2003 St. Louis University Study.²⁵ The "what works" literature attempts to identify programs that are effective by creating a scoring system to evaluate studies based on whether they can be proven to have an impact. Inherent to this approach is the need to identify program evaluations that provide evidence concerning the effect the program had on certain outcome measures. The "what works" paradigm essentially focuses on whether studies have accomplished the following things:

- controlled for variables in their analysis that may have been the underlying cause of any observed connection between the program being studied and the outcome measures being analyzed;
- determined whether there are measurement errors resulting from problems with the study, including such things as participants being lost over time or low response rates to interview requests; and
- calculated the statistical power of the analysis to detect the program's effects on outcome measures. Included in this category are things such as sample size and the base rate of crime in the community.²⁶

The "what works" model uses these core criteria to place studies into five distinct categories, with category 5 being the most scientifically rigorous, and thus considered most effective, studies. The model then uses these criteria to identify programs that, based on the evidence considered, have been proven to work, programs that are promising, and programs that do not work.

The National Reentry Resource Center (NRRC), in collaboration with the Urban Institute (UI), developed the What Works in Reentry Clearinghouse (Clearinghouse). The Clearinghouse provides access to research on the effectiveness of a variety of reentry programs and practices.²⁷ The criteria established by the UI for which studies would be included in the Clearinghouse closely hew to the "what works" model. First, in order for a study to be included in the Clearinghouse it must evaluate whether a particular program, practice, or policy improves reentry outcomes for returning prisoners and the effect of the intervention on at least one of a number of relevant outcomes (e.g., recidivism, substance use, housing, employment, and mental health). If these criteria are met, then the study must also satisfy the following minimum set of standards in terms of methodological rigor:

- The study must employ either random assignment or quasi-experimental methods with matched groups or statistical controls for differences between groups.
- The sample size must be at least 30 individuals in both the treatment and comparison groups.
- The study must have either been conducted by an independent researcher or published in a peer-reviewed journal.

²⁵ Prisoner Reentry: What Works.

²⁶ Prisoner Reentry: What Works, pp. 370-373.

²⁷ The Council of State Governments, Justice Center, National Reentry Resource Center, *What Works in Reentry Clearinghouse*, http://whatworks.csgjusticecenter.org/.

Employment

The conventional wisdom is that post-release employment is one of the most important elements for an ex-offender to successfully transition back into the community.²⁸ Released prisoners frequently identify employment as one of the most important factors in their efforts to stay crime-free after incarceration.

While studies have shown that employment can aid in preventing recidivism, in general, research on the relationship between participation in employment programs and recidivism has yielded mixed results. The Clearinghouse included five studies that examined the effects of programs that provided job training and/or post-release employment services for prisoners. Of these five studies, only two found that the program helped reduce recidivism, though neither program had a significant effect on post-release employment. Another program had a positive effect on helping released prisoners find post-incarceration employment, though this program did not have an effect on recidivism. Research on the effect of work release programs was mixed; half of the six studies in the Clearinghouse found that work release program either reduced recidivism or helped prisoners find post-release employment while the other half did not. A majority of the research found that prisoners who participated in prison industries had lower levels of recidivism.

Substance Abuse Treatment

For many prisoners who recently returned to their communities, substance abuse is often closely related to their difficulties with housing, employment, and mental health.²⁹ Generally, research in the Clearinghouse indicates that substance abuse treatment can help reduce recidivism and substance abuse amongst program participants, especially if the substance abuse treatment is provided in a therapeutic community (TC) setting.³⁰ There were 16 studies in the Clearinghouse that evaluated the effectiveness of TC substance abuse treatment, and most indicated that program participation had a positive effect on both recidivism and substance abuse. Research also suggests that aftercare can help promote positive outcomes for program participants, but these results could have been affected by selection bias. A majority of studies that evaluated non-TC substance abuse programs found either strong to moderate evidence that the programs reduced recidivism.

Education

Educational credentials are increasingly important in order to obtain employment in a more competitive global economy. However, many prisoners have low levels of educational attainment. To help prepare prisoners for the workforce after they leave prison, many correctional facilities offer educational programs, including adult basic education (ABE), high school or GED programs, college or post-secondary programs, and vocational training.³¹ Research included in the Clearinghouse show that post-secondary education had a strong effect on reducing recidivism,

²⁸ The Council of State Governments, Justice Center, National Reentry Resource Center, *What Works in Reentry Clearinghouse: Employment*, http://whatworks.csgjusticecenter.org/focus_areas/employment-topic.

²⁹ The Council of State Governments, Justice Center, National Reentry Resource Center, *What Works in Reentry Clearinghouse: Substance Abuse*, http://whatworks.csgjusticecenter.org/focus_areas/substance-abuse.

³⁰ Therapeutic communities offer an environment in which participants receive treatment and other services in a housing area separated from the rest of the incarcerated population.

³¹ The Council of State Governments, Justice Center, National Reentry Resource Center, *What Works in Reentry Clearinghouse: Education*, http://whatworks.csgjusticecenter.org/focus_areas/education.

while there was a more modest effect for ABE programs. Studies of GED programs show that participants were no less likely to recidivate than non-participants. However, it is difficult to draw any definitive conclusions about the effectiveness of any of these programs because there were a limited number of studies that met the criteria for inclusion.³² There was more research on vocational education programs, but the findings from these studies were mixed. The research on vocational education programs suggests that the quality of the program may be an important factor in achieving reductions in recidivism.

Mental Health

A significant number of prisoners have problems with mental illness, and these problems might co-occur with a substance abuse or a physical health problem.³³ Research on the effectiveness of prison-based mental health treatment suggests that these programs can help reduce recidivism. The Clearinghouse includes four studies that evaluated programs that offered a continuity of care approach, and all four found significant reductions in recidivism amongst participants.³⁴ Evaluations of three other programs that focus on cognition and mental well-being, but which are not focused on prisoners with a diagnosed mental illness, suggest that these "curriculum-based" treatment programs can help reduce recidivism. For example, a program that provided 70 weeks of classes (including a phase that incorporates a cognitive-behavioral approach) that focused on problem solving, goal setting, managing stress and fear, and improving cognitive skills, was found to have a positive effect on recidivism.

Housing

Acquiring housing is a challenge that most individuals face soon after leaving prison. Obtaining housing is complicated by several factors, including the scarcity of affordable and available housing, legal barriers, discrimination against ex-offenders, and strict eligibility requirements for federally subsidized housing.³⁵ Like many other reentry programs, the research on the effect of halfway houses on recidivism is mixed. There were three studies in the Clearinghouse that evaluated the effectiveness of halfway housing programs. Two of the studies found that the programs had no effect on recidivism. However, the most methodologically rigorous of the three studies suggests that halfway houses can reduce recidivism. The effect of halfway housing programs on recidivism appears to be largely determined by a participant's level of risk to recidivate (participants that are at a higher level of risk to recidivate are more likely to benefit) and by the quality of the particular program.³⁶

³² There was one study that evaluated an ABE program, two that evaluated GED programs, and another two the evaluated post-secondary education programs.

³³ The Council of State Governments, Justice Center, National Reentry Resource Center, *What Works in Reentry Clearinghouse: Mental Health*, http://whatworks.csgjusticecenter.org/focus_areas/mental-health.

³⁴ Generally speaking, programs that use a continuity of care approach provide intensive case management while the prisoner is incarcerated, refer him or her to outside service providers prior to release, and continue to offer post-release case management and other services in the community.

³⁵ The Council of State Governments, Justice Center, National Reentry Resource Center, *What Works in Reentry Clearinghouse: Housing*, http://whatworks.csgjusticecenter.org/focus_areas/housing.

³⁶ Ibid.

Limitations of the "What Works" Literature

A review of the research in the Clearinghouse shows that there is a dearth of high-quality research on the effectiveness of many reentry programs. While there were 16 studies on the effectiveness of TC-based substance abuse treatment that were methodologically rigorous enough to be included in the Clearinghouse, there was only one study of an ABE program, two studies of GED programs, and three studies of halfway houses. The lack of a robust body of literature on the effectiveness of some reentry programs can make it difficult to determine whether a program is indeed effective.

It is important to note here that just because a program has been reported to work in one location, or for a certain population, does not necessarily mean that it can be just as effective in other locations or among other populations. A number of factors can impinge on a program's effectiveness in any given location. For example, while knowing that a program has worked in the past can provide a model or blueprint to guide policy practitioners in other locations, how a program is implemented is just as important to its ultimate success as the underlying model that it is based on. The most effective model program can be compromised if it is not implemented properly. In addition, geographic, demographic, and other differences between locations can affect whether a program that succeeded in one place succeeds in another. Nevertheless, knowing that a program has worked in the past is of use to policy makers as they consider where to allocate funding and other resources.

Conclusions

After reviewing the available literature, some patterns appear to emerge. Many of the programs that have been proven to be effective share some of the same attributes, regardless of whether they focus on vocational training, substance abuse prevention, mental health services, or obtaining housing. The attributes shared by most of these programs include the following:

- they start during institutional placement, but take place mostly in the community;
- they are intensive in nature, lasting typically at least six months;
- they focus services on individuals determined to be at high risk of recidivating through the use of risk-assessment classifications; and
- if they are treatment programs, they use cognitive-behavioral treatment techniques, matching particular therapists and programs to the specific learning characteristics of the offenders.³⁷

The research on recidivism suggests that ex-offenders might be best served engaging in reentry services during their first year after release since that is when they are the most likely to recidivate.

³⁷ Questioning the Evidence, pp. 6-7.

Federal Offender Reentry Programs

Following is a brief description of the main federal programs that have been used to help state and local entities fund activities relating to the reintegration of ex-offenders into local communities. Some of these programs may no longer be receiving funding; these programs are identified below. Other programs that are currently funded may not provide funding for offender reentry purposes every fiscal year. Nevertheless, these programs have been included to provide a comprehensive look at the universe of federal resources that could be used for offender reentry purposes.

Offender Reentry Programs at the Department of Justice (DOJ)

The first reentry-specific program at the DOJ was the Serious and Violent Offender Reentry Initiative (SVORI), which was coordinated by the Office of Justice Programs (OJP). The SVORI was a federal offender reentry pilot program for adult offenders that focused on coordinating the way federal agencies distribute offender reentry funding. The main federal agencies involved were the Departments of Justice, Labor, Education, and Housing and Urban Development. As part of SVORI, their objective was to help state and local agencies navigate the wide array of existing state formula and block grants and to assist the states and communities to leverage those resources to create comprehensive offender reentry programs. The program distributed \$110 million to 69 grantees and concluded in FY2005.

An evaluation of SVORI programs was released in December 2009.³⁸ The evaluation, among other things, evaluated the post-release outcomes of participants in 16 programs (12 adult and 4 iuvenile) in 14 states.³⁹ The evaluation found that there was little difference in the reported reentry programming needs between offenders who participated in SVORI programs and those who did not participate. Inmates who participated in SVORI programs were more likely to receive reentry programming and services than those who did not participate, but not all SVORI program participants received programming or services. The researchers also found that the provision of services for program participants was below the expressed need for services. Moreover, the provision of services decreased after the inmates were released from confinement. The researchers found that adults who participated in the SVORI program were moderately more likely than non-participants to find housing and employment, not use drugs, and self-report less criminal behavior. However, improvement on these measures (i.e., housing, employment, drug use, and criminal behavior) did not translate into lower levels of reincarceration. Juvenile males who participated in SVORI programs were more likely than non-participants to have a job with benefits 15 months after being released, but there was no significant difference between program participants and non-participants in terms of substance abuse, physical health, mental health, or recidivism.

³⁸ Pamela K. Lattimore and Christy A. Visher, *The Multi-site Evaluation of SVORI: Summary and Synthesis*, RTI International, December 2009, https://www.ncjrs.gov/pdffiles1/nij/grants/230421.pdf.

³⁹ The evaluation included a pre-release interview (conducted approximately 30 day before being released) with both SVORI and non-SVORI participants. Follow-up interviews were conducted 3, 9, and 15 months after release. In addition, oral swab drug tests were conducted during the 3 and 15 month interviews. Recidivism data was collected from the Federal Bureau of Investigation's National Crime Information Center (NCIC) and state correctional and juvenile justice agencies. Ibid., p. ES-7.

The Prisoner Reentry Initiative (PRI) was the successor to the SVORI program. According to OJP, the PRI provided funding for model offender reentry programs that focused on providing services and assistance during the three phases of offender reentry: at detention facilities, just prior to and after the offender's release, and during an ex-offender's long-term transition to the community. Congress discontinued funding the PRI after FY2008.

From FY2001 to FY2003, Congress appropriated funding for the DOJ portion of the SVORI under the Community Oriented Policing Services account in the annual Commerce, Justice, Science, and Related Agencies appropriations act. Appropriations were provided during these fiscal years even though they were not authorized. As a part of the 21st Century Department of Justice Reauthorization Act of 2002 (P.L. 107-273), Congress authorized appropriations for an adult and juvenile offender reentry demonstration program. The act originally authorized appropriations of \$15.0 million for FY2003, \$15.5 million for FY2004, and \$16.0 million for FY2005. For FY2004 to FY2008, Congress appropriated funding for the SVORI and the PRI pursuant to the authorization for the adult and juvenile offender reentry demonstration program.

The Second Chance Act of 2007 (P.L. 110-199)⁴⁰ reauthorized and modified the scope of the adult and juvenile offender reentry demonstration program. The act replaced the previous four purpose areas eligible for funding with new purpose areas spanning every phase of the offender reentry process. Applicants for these grants are subject to a number of requirements, including submitting a reentry strategic plan with their application, describing the long-term strategy, and providing a detailed implementation schedule, among other things. The act requires that states and localities match 50% of the federal funds provided; up to half of this state match (or 25% of the overall total funding) can be composed of in-kind contributions. The act also created some new demonstration grant programs, including

- grants for state and local reentry courts;
- grants for drug treatment diversion programs;
- grants to expand substance-abuse programs for prisoners and ex-offenders; and
- grants to expand the use of career training programs and mentoring programs.

Since FY2009, funding DOJ for reentry programs has been appropriated pursuant to the grant programs authorized by the Second Chance Act.

Offender Reentry Programs at Other Federal Agencies

As previously mentioned, many federal departments provide funding through a wide array of programs and block grants, which can be used by states for offender reentry. The following list is not meant to be an exhaustive one, but it does capture many programs run by other departments that can be used to support state offender reentry initiatives.

⁴⁰ A more detailed description of the Second Chance Act can be found in the **Appendix A**.

The Department of Labor (DOL)

The Workforce Investment Act⁴¹ (WIA) of 1998 (P.L. 105-220) authorized a nationwide system of workforce development programs, America's Workforce Network, that provides information and services to connect youths and adults with employers.⁴² These programs, which can be used by ex-offenders, provide services such as skills-training and job-placement. DOL also instituted a Young Offender Reentry Demonstration Grant Program, which provides funds to communities for offender reentry programs for offenders aged 14 to 21 who are already in the criminal justice system or are considered high-risk. This program focuses on job-training, education, substance-abuse treatment, mental health care, housing assistance, and family support services.

In addition, DOL maintains two programs that provide incentives for companies to hire exoffenders. The Work Opportunity Tax Credits program⁴³ provides up to \$2,400 in tax credits to companies for every former offender they hire,⁴⁴ and the Federal Bonding Program allows companies who cannot obtain bonding or insurance from their own providers to bond exoffenders for up to \$25,000 for up to six months.⁴⁵

The Department of Education (DOE)

The DOE offers programs that can be used by states to help fund or provide technical support for offender reentry programs that focus on education. The Office of Vocational and Adult Education, through the Adult Education and Family Literacy Act (Title II of the Workforce Innovation and Opportunity Act), provides grants to states to support basic education for out-of-school adults. States may allocate up to 20% of their grants to educational services for criminal offenders, including post-release services with the goal of reducing recidivism. In addition, the Perkins State Grant Program allows states to use up to 1% of their funds to serve offenders in institutions.⁴⁶

The Department of Housing and Urban Development (HUD)

HUD funds a variety of programs that help states and local governments to support housing programs. The Community Development Block Grant Program aims to assist states in developing viable urban communities. Funds are allocated by formula to the states, and communities and grantees have significant discretion concerning how to allocate their federal funding—including using some funds to provide housing for ex-offenders.⁴⁷

⁴¹ U.S. Department of Labor, Employment & Training Administration, "Serious and Violent Offender Reentry Initiative Appendices," http://www.doleta.gov/grants/sga/reentry_app.cfm; hereinafter "Serious and Violent Offender Reentry Initiative Appendices."

⁴² For more information about the Workforce Investment Act, please refer to CRS Report RL33687, *The Workforce Investment Act (WIA): Program-by-Program Overview and Funding of Title I Training Programs*, by David H. Bradley.

⁴³ For more information about the Work Opportunity Tax Credits Program, please refer to CRS Report R43729, *The Work Opportunity Tax Credit*, by Benjamin Collins and Sarah A. Donovan.

⁴⁴ U.S. Department of Labor, Employment & Training Administration, "Work Opportunity Tax Credit" available at http://www.doleta.gov/business/Incentives/opptax/.

⁴⁵ U.S. Department of Labor, Employment & Training Administration, "Federal Bonding Program," http://www.bonds4jobs.com/program-background.html.

⁴⁶ "Serious and Violent Offender Reentry Initiative Appendices"

⁴⁷ Ibid.

The Department of Health and Human Services (HHS)

HHS provides funding for a multitude of programs that can be used to help offender reentry programs through the Substance Abuse and Mental Health Services Agency⁴⁸ (SAMHSA) and the Office of Community Services. These programs include the Recovery Community Support Program, which targets people and families recovering from drug abuse and addiction, and several block grant programs. SAMHSA also funds a program that specifically targets offender reentry known as the Young Offender Reentry Program (YORP). The YORP provides funding for state, tribal, and local governments, as well as community based nonprofit organizations, to expand substance abuse treatment and supervision programs for juvenile and young adult offenders re-entering the community.⁴⁹ Funds for DHHS programs may be used to provide substance abuse or mental health services for offenders on parole or probation. However, DHHS funds may not be used to provide services to incarcerated offenders.⁵⁰

Coordination Between Federal Agencies

A number of entities bring together offender reentry professionals from state and local governments, nonprofit organizations, and academic institutions, including the Reentry Policy Council founded by the Council of State Governments and the Reentry Roundtable hosted by the Urban Institute. Both of these organizations attempt to bolster information sharing about best practices and funding opportunities and coordination between the various state and local agencies and stake-holders within the offender reentry field.

The DOJ has started an interagency Reentry Council to coordinate federal reentry efforts and advance effective reentry policies. The purpose of the council is "to bring together numerous federal agencies to make communities safer, assist those returning from prison and jail in becoming productive, tax-paying citizens, and save taxpayer dollars by lowering the direct and collateral costs of incarceration."⁵¹ The council includes representatives from the following agencies and offices:

- Department of Justice,
- Department of the Interior,
- Department of Agriculture,
- Department of Labor,
- Department of Health and Human Services,
- Department of Housing and Urban Development,
- Department of Education,

⁴⁸ For more information about SAMHSA, see CRS Report R41477, *Substance Abuse and Mental Health Services Administration (SAMHSA): Agency Overview and Reauthorization Issues*, by C. Stephen Redhead.

⁴⁹ Testimony of Senior Policy Advisor to the Administrator Cheri Nolan, Substance Abuse and Mental Health Services Administration, U.S. Department of Health and Human Services, before the Committee on the Judiciary, Subcommittee on Corrections and Rehabilitation, Thursday, September 21, 2006.

⁵⁰ "Serious and Violent Offender Reentry Initiative Appendices."

⁵¹ National Reentry Resource Center, *Federal Interagency Reentry Council*, http://csgjusticecenter.org/nrrc/projects/ firc/.

- Department of Veterans Affairs,
- Office of National Drug Control Policy,
- Social Security Administration,
- Domestic Policy Council,
- Equal Employment Opportunity Commission,
- White House Office of Faith-Based and Neighborhood Partnerships,
- Office of Personnel Management,
- Office of Management and Budget,
- Internal Revenue Service,
- Federal Trade Commission,
- Interagency Council on Homelessness, and
- Small Business Administration.

Conclusion

Over the past two and a half decades, the prison population and the number of ex-offenders being released into the community have been increasing. The increasing number of ex-offenders entering the community has put pressure on public policy makers to provide treatments and services that will smooth the reintegration process while reducing recidivism. When deciding what programs to fund, policy makers often focus on reducing recidivism. The focus on reducing recidivism, however, is complicated by the fact that there are different definitions of recidivism. For example, the most recent major national-level study showed that within five years of their release three-quarters of ex-offenders came into contact with the legal system and about half were back in prison for either a new conviction or a violation of the terms of their release. However, only a quarter of the ex-offenders ended up in prison for having committed new crimes. Whether technical violations should be considered a measure of recidivism or whether recidivism should be confined to the commission of new crimes has engendered much debate within the criminal justice field.

While the emphasis on reducing recidivism is important, programs can also be evaluated based on other outcome measures such as their ability to connect ex-offenders with jobs, services, and institutions in their communities. The best available research has shown that there are a number of services that can help ex-offenders reconnect with their communities and lower recidivism, including programs focusing on providing vocational training, substance abuse prevention, mental health services, and housing. The reportedly most successful programs focus on high-risk offenders, are intensive in nature, begin during institutional placement, and take place mostly in the community. However, a relative lack of scientifically rigorous research has made it difficult to draw definitive conclusions about which programs are most effective.

As Congress considers this issue, a number of policy issues may be assessed, including whether the current federal grant programs are adequate or whether new programs should be created, whether there is a need for more regular national-level recidivism data (there were almost 20 years between the BJS's two reports on recidivism), whether enough coordination of the many programs that may be used to help ex-offenders is occurring within the federal government, whether more evaluations of offender reentry programs are needed, and whether funding will be appropriated for the programs and activities that were authorized by the Second Chance Act.

Appendix A. Section-by-Section Summary of the Second Chance Act

The Second Chance Act, P.L. 110-199, was passed by the House on November 13, 2007, and by the Senate on March 11, 2008. The act was signed into law on April 9, 2008. Following is a section-by-section summary of the act's provisions.

Amendments to Current Offender Reentry Grant Program (§101)

The Second Chance Act reauthorized and expanded the adult and juvenile offender state and local offender reentry demonstration projects codified at 42 U.S.C. §3797w. The act amended the prior authorization for the program so than grant funds can be used within seven broad purpose areas:

- educational, literacy, vocational, and job placement services;
- substance abuse treatment and services, including programs that start in placement and continue through the community;
- programs that provide comprehensive supervision and offer services in the community, including programs that provide housing assistance and mental and physical health services;
- programs that focus on family integration during and after placement for both offenders and their families;
- mentoring programs that start in placement and continue into the community;
- programs that provide victim-appropriate services, including those that promote the timely payment of restitution by offenders and those that offer services (such as security or counseling) to victims when offenders are released; and
- programs that protect communities from dangerous offenders, including developing and implementing the use of risk assessment tools to determine when offenders should be released from prison.

Applicants for these grants are subjected to a number of requirements, including submitting a reentry strategic plan with their application, describing the long-term strategy, providing a detailed implementation schedule, identifying the local government's role in the plan, and describing the "evidence based methodology and outcome measures" that are used to evaluate the programs and "provide valid measures" of the program's impact.

The act allows the Attorney General (AG) to make grants for these programs if the applications received meet the following conditions:

- they are explicitly supported by the chief executive of the unit of government applying for the funding;
- they extensively discuss the role that the various law enforcement entities involved in the reentry process will have in the program;

- they provide extensive evidence of collaboration among the state and local health, housing, child welfare, education, substance abuse, victims services, employment, and law enforcement agencies;
- they provide a plan for analyzing any statutory, regulatory, or other hurdles that may exist to reintegrating offenders into the community; and
- they include a reentry taskforce as described below to carry out the activities funded under the grant.

The act requires applicants to develop a comprehensive strategic reentry plan that contains measurable five-year performance outcomes, with the goal of reducing recidivism by 50% over this period. As a condition of funding, applicants are also required to create offender reentry taskforces that integrate the prime offender reentry stake-holders in their communities in order to pool resources, facilitate data-collection, and reduce recidivism. Grantees are also required to submit annual reports to DOJ that identify the specific progress made toward achieving their strategic performance outcomes, and may be eligible for future grants if they demonstrate adequate progress towards reducing recidivism by 10% over a two-year period.

In awarding grants under this program, the AG is directed to prioritize applications that

- focus on geographic areas with a disproportionate population of ex-offenders;
- include input from nonprofit organizations, consultation with victims and exoffenders, and coordinate with families;
- demonstrate effective case management in order to provide comprehensive and continuous services during reentry;
- review the adjudications process for parole violations in the applicant's criminal justice system;
- provide for an independent evaluation of the program, including, to the extent practicable, the use of random assignment; and
- target high risk offenders through the use of validated assessment tools.

Additionally, the act established a National Adult and Juvenile Offender Reentry Resource Center by authorizing the AG to make a grant available to an eligible organization. The selected organization is directed to provide education, training, and technical assistance to states and other governments in order to collect and disseminate data and best practices in offender reentry, including the use of evaluation tools and other measures to assess and document performance. Up to 4% of the authorized level of funding can be used to establish and run this center.

The act authorized \$55 million in both FY2009 and FY2010 for these programs and limits funding for technical assistance and training to between 2% and 3% of the overall total appropriated. The total federal share of funding for these grants is limited to 50%; however, up to 50% of the state and local matching funds (i.e., 25% of the overall grant) can be fulfilled through in-kind contributions of goods or services.

Improvement of the Residential Substance Abuse Treatment for State Offenders Program (§102)

This provision requires states receiving grants under the residential substance abuse treatment program (42 U.S.C. 3796ff) to ensure that individuals participating in these programs receive aftercare services, including a full continuum of support services. The act defines residential substance abuse treatment programs as a course of comprehensive individual and group substance abuse services lasting at least six months in residential treatment facilities that are set apart from the general population of a prison or jail. The act also requires the AG to study the use and effectiveness of the funds used to provide the required aftercare services.

Definition of Violent Offender for Drug Court Program (§103)

The act modified the government's current drug court grant program, restricting the current definition of "violent offender" to individuals charged with or convicted for certain offenses that are punishable by a sentence of longer than one year (prior there was no minimum sentence length).⁵² The act requires all grantees under this program to adhere to this definition of "violent offender" within three years of the enactment of the act (i.e., April 9, 2011).

New Offender Reentry Grant Programs

Subtitle B created a number of new targeted grant programs within the Department of Justice (DOJ) relating to the reintegration of offenders into the community.

State and Local Reentry Courts (§111)

This provision created a new grant program within DOJ to fund reentry courts. Subject to the availability of appropriations, grants up to \$500,000 are made available for state and local adult and juvenile court systems in order to establish and maintain reentry courts. These courts are tasked with monitoring juvenile and adult offenders reentering into the community and providing them with a coordinated and comprehensive array of services, including housing assistance, education, job training, health services, and substance abuse treatment. In order to be eligible for funding, applicants have to demonstrate the need for their program; create a long-term strategy and detailed implementation plan; identify the government and community entities that would be coordinated by the project; and describe the methodology and outcome measures that would be used to evaluate the program. Additionally, applicants are required to submit annual reports to DOJ including a summary of the activities carried out with the grant and an assessment of whether these activities are meeting the needs identified in the grant application. The act authorized \$10 million for this program in FY2009 and FY2010. The total federal share of funding for these grants is limited to 50%; however, up to 50% of the state and local matching

 $^{^{52}}$ In order to be considered a "violent offender," an individual has to have committed this crime while in possession of a firearm or dangerous weapon, the crime has to have resulted in the death or serious bodily injury of a person, force had to have been used against someone's person, or the offender had 1 or more prior convictions for a felony crime of violence involving the use or attempted use of force against a person with the intent to cause death or serious bodily harm. See 42 U.S.C. §3797 u-2(a)(1).

funds (i.e., 25% of the overall grant) could be fulfilled through in-kind contributions of goods or services.

Drug Treatment Alternative to Prison Programs (§112)

This provision created a new grant program for state and local prosecutors to fund the development, implementation, and expansion of drug treatment programs that are alternatives to imprisonment. The programs require eligible offenders, after having received the consent of the prosecutor, to participate in comprehensive drug treatment programs in lieu of imprisonment. Criminal charges would be dismissed upon completion of the program. Offenders failing to successfully complete their treatment programs would serve their original sentence. In order to be eligible for these programs, the offender in question could not have had any prior felony use of force convictions or have been charged with or convicted of an offense involving a firearm, a dangerous weapon, or the use of force against another individual. The act authorized \$10 million for this program in FY2009 and FY2010. The total federal share of funding for these grants is limited to 50%; however, up to 50% of the state and local matching funds (i.e., 25% of the overall grant) could be fulfilled through in-kind contributions of goods or services.

Family Substance Abuse Treatment Alternatives to Incarceration Grants (§113)

This provision created a new grant program to develop, implement, and expand the use of familybased substance abuse treatment programs as alternatives to incarceration for non-violent parent drug offenders. Among other things, the treatment is required to be clinically appropriate, comprehensive, and long-term and would be provided in a residential setting rather than an outpatient or a hospital setting. The program is required to include the implementation of graduated sanctions applied on the basis of the offender's accountability throughout the course of the program and the development of reentry plans for offenders. Offenders failing to complete the program are required to complete the sentence for the underlying crime involved. Grantees are required to submit annual reports to DOJ detailing the effectiveness of their programs using evidence-based data. Prison-based programs are required to locate their programs in an area separate from the general population, to create and support treatment plans for incarcerated parents, and to ensure continuity of care if participating offenders are transferred to a different facility. The act authorized \$10 million in FY2009 and in FY2010 for these grants; not less than 5% of this total is to be allocated to Indian tribes.

Grants to Evaluate and Improve Educational Methods at Prisons, Jails, and Juvenile Facilities (§114)

This program authorizes the AG, subject to the availability of appropriations, to make grants to evaluate, identify, and improve programs that focus on providing educational and vocational programs for offenders by identifying and implementing best practices. Grantees are required to submit reports within 90 days of the last day of the final fiscal year of a grant detailing the progress that they have made. The act authorized appropriations of \$5 million for this program for FY2009 and FY2010.

Technology Careers Training Demonstration Grants (§115)

The act authorizes the AG to make grants to states, units of local governments, territories, and Indian Tribes to provide technology career training for prisoners. Grants may be awarded for programs that establish technology careers training programs for offenders during the three-year period prior to their release. Access to the Internet during the program is restricted to ensure public safety. Grantees must submit a report to DOJ describing and assessing the program each fiscal year. The act authorized \$10 million for this program in FY2009 and FY2010.

New Drug-Treatment and Mentoring Grant Programs

Title II of P.L. 110-199 authorized a series of new grant programs for drug-treatment and mentoring purposes. Subtitle A (§201) focuses on drug treatment programs, Subtitles B and C (§§211-214) focus on training and mentoring programs, and Subtitle C (§231) created a federal offender reentry program at the Bureau of Prisons.

Offender Reentry Substance Abuse and Criminal Justice Collaboration Program (§201)

The act authorized the AG to make grants to states, units of local governments, territories, and Indian tribes in order to improve drug treatment programs in prisons and reduce the use of alcohol and other drugs by long-term abusers under correctional supervision. Grants may be used to continue or improve existing drug treatment programs, develop and implement programs for long-term substance abusers, provide addiction recovery support services, and establish pharmacological drug treatment services as part of any drug treatment program offered to prisoners.⁵³ Grant applicants are required to identify the entities that will be involved in providing the treatment, certify that this treatment has been developed in consultation with the Single State Authority for Substance Abuse,⁵⁴ certify that the treatment will be clinically appropriate and will provide comprehensive treatment, and describe how evidence-based strategies have been incorporated into the program, including the collection and analysis of data. The AG was required to submit a report to Congress detailing best practices relating to substance abuse treatment in prison and comprehensive treatment of long-term substance abusers by September 30, 2009. Another report on the drug treatment programs funded through this grant program was required by September 30, 2010. The act authorized appropriations of \$15 million for this program for both FY2009 and FY2010.

Mentoring Grants to Nonprofit Organizations (§211)

This provision created a new grant program to provide mentoring and other transitional services for offenders being released into the community. Funding can be used for mentoring programs both in placement and during reentry, programs providing transition services during reentry, and

⁵³ Pharmacological drug treatment involves using drugs and medications in the treatment of substance abuse. See Clayton Mosher, Scott Akins, and Chad Smith, "Pharmacological Drug Treatment" Paper presented at the annual meeting of the American Society of Criminology, Royal York, Toronto. 2008-04-21.

⁵⁴ States would be required to identify an entity that would be the single State administrative authority responsible for planning, developing, implementing, monitoring, regulating, and evaluating substance abuse services within the State.

programs providing training for "offender and victims issues." Priority is given to applicants providing for the evaluation of their programs, using randomized control trials to the maximum extent feasible. Applicants are required to identify and report on specific outcome performance measures related to the overall goal of reducing recidivism. The act authorized \$15 million in FY2009 and in FY2010 for these grants.

Responsible Reintegration of Offenders (§212)

The act authorized the Secretary of Labor to make grants to nonprofit organizations to provide a wide array of mentoring, job training and job placement services, and other comprehensive transitional services. Grants may not be used to provide substance abuse treatment, mental health treatment, or housing services; however, grants can be used to coordinate with other entities providing these services. Applications for the program must identify the specific eligible area that will be served and the need for support in this area and describe the services that will be provided. the partnerships that have been established with the criminal justice system and housing authorities, and how other sources of funding will be leveraged to provide support services. In order to be eligible for funding, programs must be located in urbanized areas or clusters (as determined by the Bureau of the Census) that have a large number of prisoners returning to the community and high recidivism rates (however, no definitions for a large number of returning prisoners or high recidivism rates are provided). To be eligible for the program, offenders must be at least 18 years old, have no prior adult convictions or convictions for violent or sex-related offenses, and have been released from prison no more than 180 days before they begin participating in the grant program.⁵⁵ The act authorized \$20 million in appropriations for the Secretary of Labor to carry out this section in both FY2009 and FY2010; up to 4% of the appropriation may be used to provide technical assistance.

Bureau of Prisons Policies on Mentoring Contacts (§213)

This provision directed the Director of the Bureau of Prisons (BOP) to adopt and implement a policy by July 9, 2009, to ensure that mentors working with incarcerated offenders are permitted to continue providing their services to the offender after their release from prison. The Director was required to submit a report to Congress concerning this policy's implementation by September 20, 2009.

Bureau of Prisons Policies on Chapel Library Material (§214)

The Director of the BOP was required to discontinue the Standardized Chapel Library project, or any other project that compiles, lists, or restricts prisoner access to materials provided by chapel libraries by May 9, 2008. Exceptions were made for materials that incite, promote, or suggest violence and materials prohibited by law.

⁵⁵ Grantees may exempt 10% of their clients from this 180-day requirement.

Federal Prisoner Reentry Program (§231)

The act establishes a prisoner reentry program within the BOP. BOP was required to create a federal prisoner reentry strategy that

- assesses each prisoner's skill level at the beginning of their prison term (including academic, vocational, health, cognitive, interpersonal, daily living, and other related skills);
- creates a skills development plan for prisoners to be carried out during their term of imprisonment;
- determines program assignments for prisoners based on the needs identified by the assessment;
- gives priority to the reentry needs of high-risk populations, including sexoffenders, career criminals, and prisoners with mental health problems;
- coordinates and collaborates with other criminal justice, community-based, and faith-based organizations;
- collects information about a prisoner's family relationships and parental responsibilities; and
- provides incentives for prisoners to participate in skills development programs.

Incentives for prisoners to participate in skills development programs include allowing offenders to spend the maximum amount of time in community confinement facilities. Additionally, BOP was required to assist offenders in obtaining identification prior to their release.

The act modified current law to include a number of new duties for the Director of BOP. These new duties include the establishment of prerelease planning procedures for all federal offenders that help prisoners apply for federal and state benefits prior to their release, and the establishment of reentry planning procedures to provide federal offenders with information in a number of reentry-related areas. The BOP was required to establish and implement a system that will allow it to quantitatively track progress in responding to the reentry needs of its inmates and to provide an annual report to the House and Senate Committees on the Judiciary concerning its progress. An annual report is also required containing recidivism statistics for federal prisoners, including information concerning the relative recidivism rates of offenders participating in major inmate programs. After the initial report establishes a baseline recidivism rate for BOP ex-offenders, the act established 5- and 10-year goals of 2% and 5% reductions in this rate, respectively.

The BOP was further required to ensure that the United States Probation and Pretrial Services System has medical information for inmates scheduled for release in order to create supervision plans that address the medical and mental health care needs of ex-offenders, and to ensure that each prisoner in community confinement has access to medical and mental health care.

In addition to the offender reentry program established above, the act also established two new programs within the BOP:

• A pilot program within the BOP to determine the effectiveness of allowing certain elderly, non-violent offenders to serve the remainder of their sentences on home detention. In order to be eligible for this program, offenders have to be 65

years old or older and have never been convicted of a violent or sex-related crime or given a life-sentence, among other things.

• A program to provide satellite tracking of certain high-risk individuals after their release from prison, in conjunction with the use of graduated sanctions, the provision of reentry related services, and the involvement the offender's family, a victim advocate, and the victim. The act authorized \$5 million for this purpose for FY2009 and in FY2010.

Offender Reentry Research (§241)

The act allowed, but did not direct, the National Institute of Justice to conduct research into offender reentry. This research may include a study identifying the number and characteristics of children with incarcerated parents and their likelihood of engaging in criminal activity, a study identifying mechanisms to compare recidivism rates between states, and a study on the characteristics of individuals released from prison who do not recidivate.

The act also allowed, but did not direct, the Bureau of Justice Statistics to conduct research on offender reentry. This research may include an analysis of the populations that present unique reentry challenges, studies to determine the characteristics of individuals who return to prison (including which individuals pose the highest risk to the community), annual reports on the profile of the population leaving detention and entering the community, a national recidivism study every three years, and a study of post incarceration supervision (e.g., parole) violations.

Grants to Study Post-Incarceration Supervision Violations (§242)

This provision created a new grant program to fund state studies aimed at improving datacollection on offenders who have their post-incarceration supervision revoked in order to better identify which individuals pose the greatest risk to the community. In order to receive funding, states have to certify that their program would collect "comprehensive and reliable data" and have to provide these data to the Bureau of Justice Statistics.

Addressing the Needs of Children of Incarcerated Parents (§243)

This provision directed the AG to collect data and develop best practices concerning the communication and coordination between state corrections and child welfare agencies, especially as they relate to the safety and support of children of incarcerated parents.

Study of Effectiveness of Depot Naltrexone for Heroin Addiction (§244)

The act authorized the AG, acting through the National Institute of Justice, to make grants to public and private research entities to evaluate the effectiveness of depot naltrexone for the treatment of heroin addiction. In order to be eligible for funding, research entities must demonstrate that they conduct research in a public or private institution of higher education, that they plan to work with parole or probation officers for offenders under court supervision, and that they will use randomized control trials to evaluate their programs. Grantees are required to submit reports to DOJ describing and assessing the uses of their grant.

Authorization of Appropriations for Research (§245)

The act authorized \$10 million in both FY2009 and FY2010 to carry out the research programs authorized by §\$241-244.

Clarification of Authority to Place Prisoner in Community Corrections (§251)

This provision required the Director of the BOP to ensure, to the extent practicable, that prisoners within the federal correctional system spend up to a year at the end of their sentence focusing on their reentry into the community. As part of this practice, the BOP is authorized to transfer offenders to community correctional facilities or to home confinement (for the shorter of the last 10% or six months of their sentence). The provision also gives BOP the discretion to disregard a court's order that an offender serve part of his sentence in a community correctional facility.

Residential Drug Abuse Program in Federal Prisons (§252)

The act replaced the current definition of a residential drug abuse program with language defining such a program as a course of individual and group activities and treatment lasting at least six months in residential treatment facilities that are set apart from the general prison population. The act also stipulated that this treatment can include pharmacotherapies that extend beyond the sixmonth period.

Contracting for Services for Post-Conviction Supervision of Offenders (§253)

This provision gives the Director of the Administrative Office of the United States Courts the authority to enter into contracts with public and private agencies to monitor and provide a wide array of services to offenders in the community to promote their reintegration.

Extension of National Prison Rape Elimination Commission (§261)

The act extended the authorization for the National Prison Rape Elimination Commission⁵⁶ from three years to five years.

^{56 42} U.S.C. §15606(d)(3)(A).

Appendix B. Appropriations for DOJ Reentry Grant Programs

Table B-I. Authorized and Appropriated Funding for the DOJ Reentry Program, FY2001-FY2008

Appropriations and authorizations in millions of dollars		
Fiscal Year	Authorized	Appropriated
2001	N.A.	\$29.9
2002	N.A.	14.9
2003	15.0	14.8
2004	15.5	4.9
2005	16.0	9.9
2006	N.A.	4.9
2007	N.A.	14.9
2008	N.A.	11.8

Source: Data provided by the U.S. Department of Justice, Community Oriented Policing Services Office.

Notes: "N.A." means "not authorized." Starting with FY2009, Congress started appropriating funding for DOJ's reentry program pursuant to the Second Chance Act (see **Table B-2**). Appropriated amount includes all rescissions of current year budget authority.

Table B-2. Authorized and Appropriated Funding for the Second Chance Act Grant Programs Administered by the Department of Justice, FY2009-FY2015

Appropriations and authorizations in millions of dollars		
Fiscal Year	Authorized	Appropriated
2009	\$160.0	\$25.0ª
2010	160.0	100.0 ^b
2011	N.A.	82.8 ^c
2012	N.A.	63.0 ^d
2013	N.A.	63.9 ^e
2014	N.A.	67.8 ^f
2015	N.A.	68.0g

Appropriations and authorizations in millions of dollars

Source: FY2009 appropriations were taken from P.L. 111-8; FY2010 appropriations were taken from P.L. 111-117; FY2011 appropriations were based on a CRS analysis of the text of P.L. 112-10; FY2012 appropriation was taken from P.L. 112-55; FY2013 appropriation was provided by the Department of Justice; FY2014 appropriation was taken from the joint explanatory statement to accompany P.L. 113-76, printed in the January 15, 2014, Congressional Record (pp. H507-H532); FY2015 appropriation was taken from the joint explanatory statement to accompany P.L. 113-235, printed in the December 12, 2014, Congressional Record (pp. H9342-H9363).

Notes: "N.A." means "not authorized." Appropriated amount includes all rescissions of current year budget authority.

The FY2009 appropriation included \$15 million for the Adult and Juvenile Offender Reentry Demonstration a. program and \$10 million for mentoring grants to nonprofit organizations.

- b. The FY2010 appropriation included \$37 million for the Adult and Juvenile Offender Reentry Demonstration program; \$10 million for state and local reentry courts; \$7.5 million for Family Substance Abuse Treatment Alternative to Incarceration grants; \$2.5 million for grants to evaluate and improve education methods at prisons, jails, and juvenile facilities; \$5 million for Technology Careers Training Demonstration grants; \$13 million for the Offender Reentry Substance Abuse and Criminal Justice Collaboration program; \$15 million for Mentoring Grants to Nonprofit Organizations; and \$10 million for grants for offender reentry research.
- c. The FY2011 appropriation included \$30.6 million for the Adult and Juvenile Offender Reentry Demonstration program; \$8.3 million for state and local reentry courts; \$6.2 million for Family Substance Abuse Treatment Alternative to Incarceration grants; \$2.1 million for grants to evaluate and improve education methods at prisons, jails, and juvenile facilities; \$4.1 million for Technology Careers Training Demonstration grants; \$10.8 million for the Offender Reentry Substance Abuse and Criminal Justice Collaboration program; \$12.4 million for Mentoring Grants to Nonprofit Organizations; and \$8.3 million for grants for offender reentry research.
- d. For FY2012, \$63 million was provided for DOJ-administered grant programs authorized under the Second Chance Act, of which \$4 million was set aside for a smart probation program. Congress allowed the Administration to decide how the remaining \$59 million would be allocated between the programs authorized under the act.
- e. For FY2013, \$63.9 million was provided for DOJ-administered grant programs authorized under the Second Chance Act, of which \$4.6 million was set aside for a smart probation program. Congress allowed the Administration to decide how the remaining \$63.8 million would be allocated between the programs authorized under the act. The FY2013 enacted amount also includes the amount sequestered per the Budget Control Act of 2011(P.L. 112-25).
- f. For FY2014, \$67.8 million was provided for DOJ-administered grant programs authorized under the Second Chance Act, of which \$6 million was set aside for a smart probation program, \$2 million was set aside for a Children of Incarcerated Parents Demonstration Grant program, and \$7.5 million was set aside for a "Pay for Success" program. Congress allowed the Administration to decide how the remaining \$52.3 million would be allocated between the programs authorized under the act.
- g. For FY2015, \$68.0 million was provided for DOJ-administered grant programs authorized under the Second Chance Act, of which \$6 million was set aside for a smart probation program, \$5 million was set aside for a Children of Incarcerated Parents Demonstration Grant program, and \$7.5 million was set aside for a "Pay for Success" program. Congress allowed the Administration to decide how the remaining \$49.5 million would be allocated between the programs authorized under the act.

Author Contact Information

Nathan James Analyst in Crime Policy njames@crs.loc.gov, 7-0264